# CAMSO CTL SD





## ALL-SEASON TRACTION AND DURABILITY

The versatile solution for compact track loaders. On top of excellent performance all year long their enhanced durability and traction make them the best choice for use on various surface conditions.

#### **PERFORMANCE**

TREAD LIFE

FAILURE RESISTANCE

TRACTION



### CAMSO CTL SD

#### SINGLE-CURE TECHNOLOGY

 Promotes even tread wearing for long, predictable tread life

#### TRACKGUARD IRON CORE

Improves rolling path life for reduced failures and enhanced durability



#### VERSATILE ALL SEASON TREAD PATTERN

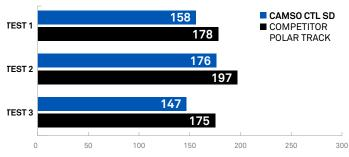
 Maintains excellent traction throughout tread life

#### **ENDLESS HIGH-TENSILE STEEL CABLES**

 Eliminates unexpected downtime due to cable/track breakage

WIDTH	LINKS	PITCH	TREAD	GUIDING	METAL PIECE	METAL PIECE TYPE
320	45,48,49,50,52,53,56	86	В	В	E	CONVENTIONAL
320	46,52	86	В	J	W	RAILTYPE
400	49,50,52,53,54,55,56	86	В	В	E	CONVENTIONAL
450	48,50	100	В	J	E	RAILTYPE
450	52,53,55,56,58,59,60,63	86	В	В	E	CONVENTIONAL


#### **BRAKING DISTANCE TEST (in.)**



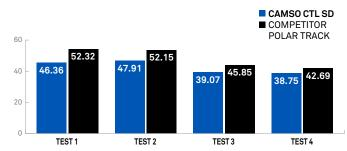
Throughout the entire tests, Camso's **braking distance on ice is 13% lower than competitor** offering a better handling and lower slippage

Test based on Camso CTL SD 320x86x49 and competitor polar track 320x86x49

#### TREAD PATTERN

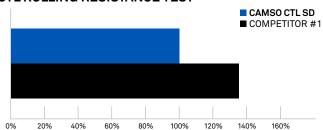


#### **MANEUVERABILITY TEST (seconds)**



Tests on ice proved that the Camso CTL SD track is 11% more manageable on icy conditions than the competitor. To see the results on video, visit: bit.ly/1gGPYOf

#### **CTL ROLLING RESISTANCE TEST**



A test showed that the Camso tracks had **36% less rolling resistance** than the other premium track competitor.

